
Sheet-Flex H

A lightweight flexible sheet with excellent heat insulation, heat resistance, and heat retention.







A lightweight flexible sheet with excellent heat insulation, heat resistance, and heat retention.



★ What is Sheet-Flex ?

We produce many unique products.

O-FLEX TUBE (Flexible tube for heat resistance, etc.) **EMC TUBE** (EMC Shielding tube)

SFD (Sound attenuation flexible duct) etc···

Sheet-flex was developed based on
our original product technology,
it is a flexible sheet that can be formed
freely instead of being cylindrical!

A flexible sheet that can be used for various purposes such as heat insulation, heat retention, sound insulation, abrasion resistance, and electromagnetic wave shielding, depending on the combination of materials.

This is the birth of a flexible sheet that can be used in a variety of ways to meet customer needs.

★Patented.

★ What is Sheet-Flex H ?…

The first stage of the Sheet-Flex series.


It is a sheet-shaped product that maintains the basic performance of O-FLEX TUBE, which is excellent in heat resistance, heat insulation, and heat retention, while considering workability.

♦ Main applications

Protects against heat damage

(Heat resistance, cold resistance, heat insulation, heat retention, etc.)

- Automobile
- Railway
- Construction equipment
- ·Vessel
- Industrial machinery
- ·Electrical equipment
- ·Various plant facilities



Simple electromagnetic wave shield

The possibilities are endless.



★ Feature

- Flexibility is realized by the special concave and convex shape, and it is easy to assemble because it bends freely.
 By combining snap buttons, it can be connected and fixed. (It can also be used to protect objects with angular shapes, irregular shapes, uneven surfaces, and in narrow spaces, which was difficult to do with O-FLEX TUBE.)
- 2. By using the same material as O-FLEX TUBE, which has been proven for many years, it exhibits excellent heat insulation performance and heat retention performance.
- 3. Resistant to heat, cold, water, oil, and chemicals, and can be used in a variety of environments.
- 4. Can also be used as a simple electromagnetic shielding countermeasure.
- 5. Lightweight
- 6. Contributes to high heat insulation and heat retention by combining with glass-wool and silica-mats.




All item: Compliant with JIS D 1201 (FMVSS302)

SF-GAA、SF-ACA: Corresponding to the combustibility test of railway vehicle materials(Japan)


SF-S: Non-combustible materials in Ministry of Construction Notification No. 1400(Japan)

- 8. By changing the material composition, it has the potential to apply to various applications such a wear resistance and noise reduction.
- 9. It can be attached to various shapes.

 Sheet-Flex H can be cut into the shape of the object to be protected.







Example: Snap button processing



Example: Glass wool mat installation



Item	SF-GAA	SF-ACA	SF-ACAG	SF-GACAG	SF-S
Component	Aluminum Glass cloth	Aluminum Heat resistance paper	Glass cloth Aluminum Heat resistance paper	Glass cloth Aluminum Heat resistance paper	Stainless Steel
Main use	Fire resistanceInsulation andHeat retentionSimple EMC shield	•Insulation and Heat retention •Simple EMC shield	•Insulation and Heat retention	• Fire resistance • Insulation and Heat retention	Fire resistanceDamage preventionInsulation and Heat retention

- · Various configurations are possible. Additional configurations possible not listed please feel free to contact us.
- The standard size is w220 x L1,000 (mm) (as of February 2025). For longer lengths, please contact us.
- Expansion of lineup, expansion of manufacturing range, etc. in development. Please stay tuned!



Sheet-flex H Specification Comparison

項目			SF-GAA	SF-ACA	SF-ACAG	SF-GACAG	SF-S			
Dimensional tolerance			Square: Width(W) ± 5 mm , Length(L) ± 5 mm							
I Structure		Dimensi	onal tolerance	Free form: Outline contour accuracy 5.0 (About ± 2.5 mm)						
		Product Thickness		1.45 ± 0.2 mm				1.2 ± 0.2 mm		
Cross-sectional Structure			ctional Structure	Special uneven structure (patented)						
II . Standard size				W 220×L 1,000 mm						
III. Manufacturing range Square Free form			Width: W10∼W220 mm, Length: L40∼L1,000 mm							
			Free form	Within 220 × 600 mm (Please contact us separately.)						
IV. Approximate mass			425 g/m ²	461 g/m²	574 g/m ²	688 g/m ²	358 g/m ²			
	Normal temperature range		nge	-40~200℃	-40~200℃	-40~250℃	-40~250℃	-40~650℃		
	Force required for one bend ^{*1}		7N	13N	15N	23N	2N			
	Tensile strength **2			Over 100N	Over 50N	Over 150N	Over 200N	Over 150N		
			lot air method	Side A: 48℃	57℃	Side A: 53℃	62℃	42℃		
V. Performance	Thermal insulation	n		Side G: 64℃		Side G: 68℃				
	effect **3	R	ladiant heat	Side A: 77℃	75℃	Side A: 76℃	51℃	54℃		
		n	nethod	Side G: 49℃		Side G:51℃				
	Combustion performance	JIS D 1201		Self-extinguishing						
			(FMVSS302)	Sell-extill guistillig						
		Combustibility		Test No.						
		test for railway		2020-785K	Test No. 2020-787K					
		vehicle materials		Test No.						
			(JAPAN)	2020-786K						
		Ministry of Construction						Non-combustible		
								materials in		
		Notific	cation (JAPAN)		/			No.1400		
VI. Environmentally hazardous substances				Conforms to RoHS2.0. Contains no REACH SVHC.						
				(* Based on when this document was created.)						
VII. Notes				•For cutouts other than rectangular shape by straight line cutting, please contact us.						
				•Excessive repeated bending and stretching is not recommended as it may cause damage.						
				• Since the heat insulating property varies depending on the size and conditions,						
				it is not a guaranteed value, but a reference value for selection.						
				•Store in a flat place with no protrusions, away from rain, wind and direct sunlight, avoiding						
				water and dust.						
				•Specifications and appearance are subject to change without notice.						

- *1 Force required for one bend: Maximum load required to bend a sample of W50×L100 to 90 degrees (under normal conditions)
- X2 Tensile strength: Maximum strength when a W15 x L120 dumbbell test piece breaks (under normal conditions)
- 3 Thermal insulation effect: When the heat source temperature is 200°C and the distance to the protector surface is 24 mm



株式会社 **才 - 'Y**介 OHTSUKA CO., LTD.

http://www.ohtsuka-jpn.co.jp/

 Tokyo Office
 :
 1-7-19 Minamishinagawa, Shinagawa-ku, Tokyo 140-0004, Japan
 TEL: +81-3-3472-0131
 FAX: +81-3-3472-0160

 Nagoya Office
 :
 Miyuki Building 2 Room 301, 2-16 Akebono-cho, Toyota-shi, Aichi 471-0835, Japan
 TEL: +81-565-29-2281
 FAX: +81-565-29-2283

 Osaka Office
 :
 3-1-39 Kawamata, Higashi-Osaka-shi, Osaka 577-0063, Japan
 TEL: +81-6-4307-5851
 FAX: +81-6-4309-8158

 Kyushu Office
 :
 2-6-1 Midorigahama, Shingu-machi, Kasuya-gun, Fukuoka 811-0119, Japan
 TEL: +81-92-962-3661
 FAX: +81-92-963-0051